University of Ottawa






QUICK FACTS

2009

613-562-5700 www.uOttawa.ca/quickfacts

02 uOttawa



UNIVERSITY OF OTTAWA OUICK FACTS 2009

- North America's premier bilingual university
- Students study in their choice of English, French or both, with the possibility of pursuing French immersion undergraduate programs
- Ranks seventh in research intensity among Canada's universities
- Located in Ottawa, Canada's capital city, less than 2,000 metres from Parliament Hill
- · Students and faculty from more than 150 countries
- More than 360 undergraduate programs and nearly 120 graduate programs
- The fourth largest co-operative education program in Canada

ADMISSIONS* (Fall 2008)

	Undergraduate	Graduate
Applications	48,700	5,400
Enrolments	8,600	1,600

 Excludes undergraduate admissions at the Faculty of Medicine and transfers between direct-entry faculties. Figures are rounded to the nearest hundred.

ACADEMIC PROFILE* (Fall 2007)

Average entering grade	81.0%
Students with average entering grade	
of 85% or higher	31.1%

 Students entering directly from an Ontario secondary school Source: Ontario Universities Application Centre (OUAC)

FINANCIAL AID TO STUDENTS (2007-2008)

FINANCIAL AID TO STUDENTS (2007-2008)		
	\$ millions	
Scholarships and bursaries*		
Undergraduate	28.1	
Graduate	23.6	
Teaching assistantships	13.3	
Research assistantships	5.4	
Work-Study Program	3.4	

Includes internal and external sources of funding

DIPLOMAS CONFERRED (in 2008)

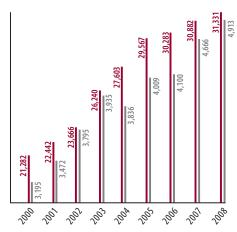
Doctorator

DUCTUIALCS	170
Master's	1,015
Graduate certificates	40
Bachelor's	6,784
Undergraduate certificates	64
Total	8,079
Total number of diplomas conferred to date	195,529

04 Students

ENROLMENT (Fall 2008	3)		
Undergraduate stu Female Male	-	31,331 19,026 12,305		% 86.4 60.7 39.3
Graduate students Female Male		4,913 2,848 2,065		13.6 58.0 42.0
International stude Students away on (2008–2009)		1,862 379		5.1 1.0
Language used English French		25,146 11,098		69.4 30.6
By Faculty				
Arts Education Engineering Health Sciences Law Management (Telfer Medicine Science Social Sciences Interdisciplinary Graduate Studies	6,384 1,636 1,820 3,964 1,603 1) 3,332 1,718 3,488 7,386	Fraduate 722 520 510 474 128 289 483 381 837	7,106 2,156 2,330 4,438 1,731 3,621 2,201 3,869 8,223	% 19.6 5.9 6.4 12.2 4.8 10.0 6.1 10.7 22.7
Total	31,331	4,913	36,244	100

ENROLMENT TREND



■ Undergraduate ■ Graduate

CO-OP PROGRAMS	
Number of programs	70
Enrolment	3,946
Employers	1,724
Placement rate	98%

FRENCH IMMERSION STUDIES	
Number of programs	57
Enrolment	724

ACADEMIC STAFF (Fall 2008) Full professors 408 Associate professors 413 Assistant professors 400 Other professors* 69 Total regular professors 1,290 1,400 Faculty in university-affiliated institutions** Visiting professors 38 Emeritus professors and librarians 137 Part-time professors*** 820 Post-doctoral researchers 329 Research fellows 38 Librarians and counsellors 46 Total academic staff 4,098 Female (regular professors) 462 Male (regular professors) 828 By Faculty Arts 260 Civil Law 31 57 Common Law Education 71 Engineering 109 Health Sciences 107 75 Management (Telfer) Medicine**** 1.621 Science 128

231

Social Sciences

Includes lecturers, language teachers and teaching associates
 Includes clinical professors and scientists in medicine and clinical professors in psychology

^{***} Includes part-time language teachers

^{****} Includes 1,400 Faculty of Medicine professors who work in university-affiliated institutions

SUPPORT STAFF (Fall 2008)	
Regular staff Female Male Other staff Term staff Casual staff Total	1,523 931 592 2,571 1,158 1,413 4,094
FINANCES* (2007-2008)	
Sources of funding Operating grants Research grants and contracts Tuition and other fees Donations Capital grants Investment income Student housing Sale of services Other Total	\$ millions 280.0 231.8 193.3 37.1 28.7 17.0 16.2 5.0 26.5 835.6
Expenditures Salaries and benefits Scholarships and bursaries Buildings and renovations Furniture and equipment Supplies Maintenance and utilities Other Total	% 57.8 6.7 6.2 6.2 5.6 3.9 13.6 100.0
Endowment funds (April 2008) Fundraising Campaign	\$141.2 \$237.2 as of April 30, 2008
* Includes affiliated entities	

^{*} Includes affiliated entities

RESEARCH REVENUES (2007-2008)

RESEARCH REVENUES (2007-2006)	
Total research revenues*	\$ millions 245.3
	243.3
Research revenues by type	
Grants	151.0
Contracts	80.8
Other	13.5
Research revenues by source	
Federal	109.8
Provincial	26.7
Industry/private sector	25.3
Other (e.g., foundations, not-for-profit)	83.5
Research awards by federal funding agenc	ies**
CIHR	42.3
NSERC	19.5
SSHRC	10.0
Total	71.8

^{*} Includes funding from grants, donations and investment income

RESEARCH RANKINGS*

HESELITICAL HUMANIA	
Ranking for total research funding	10th
Ranking in research intensity	7th
Research intensity	
(per full-time faculty position)	\$207,600

RESEARCH Infosource Inc., 2008. Canada's Top Research Universities Report, based on fiscal year data ending in April 2007.

^{**} Funding for scholarships is excluded

RESEARCH CHAIRS (allocated)	
Canada Research Chairs	71
University of Ottawa Research Chairs	30
Research Chairs in Canadian Francophonie	8
Endowed and Sponsored Research Chairs	52

LABORATORIES

N	lumber of research laboratories	676
N	lumber of teaching laboratories	275

LIBRARY HOLDINGS

Print books*	2,076,552
e-books	352,912
Print journals	7,251
e-journals**	41,147
Micromaterials	1,916,449
Non-print (e.g., maps, videos, slides)	768,736
Article databases	500

- Volume equivalent, including monographs, print journals, bound periodicals and government documents
- ** Includes aggregated e-journals



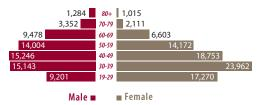
10 Alumni/Facilities

ALUMNI

Total number of alumni

153,862

Age Pyramid of Alumni



FACILITIES AND SUSTAINABLE DEVELOPMENT

Total hectares (including both campuses)	42.5
Main buildings (excluding residences)	40
Percentage of multimedia classrooms	77%
Number of residence beds	2,885
Current replacement value of assets	\$1.4R

Sustainable development achievements:

- \$27M saved in energy and water bills since 1993
- Eight out of 10 campus community members use sustainable transportation options to travel to campus
- Over 26% reduction in direct greenhouse gas emissions since 1974 while tripling amount of space and students